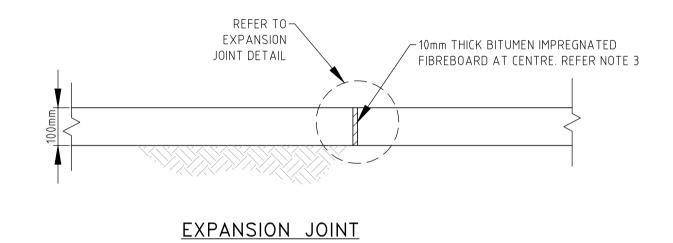
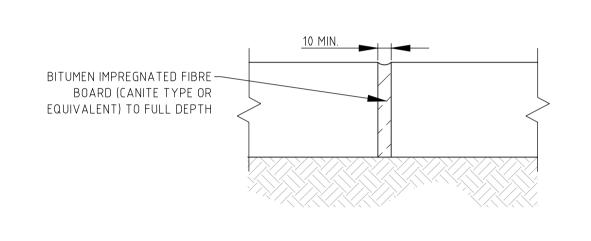
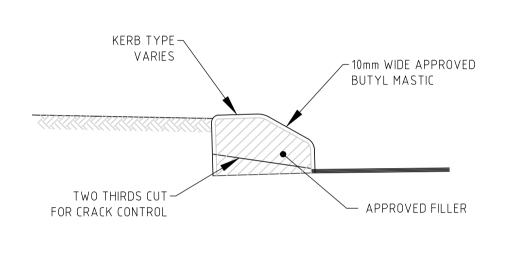


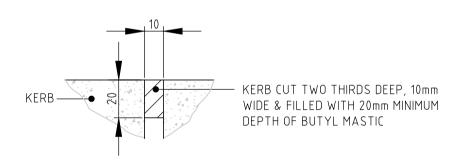
<u>PLAN — KERB JOINTING</u>



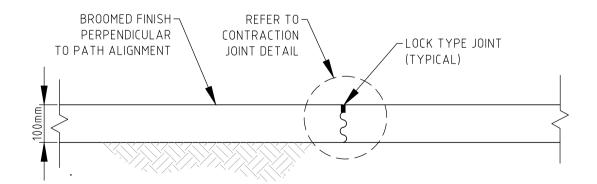


EXPANSION JOINT DETAIL

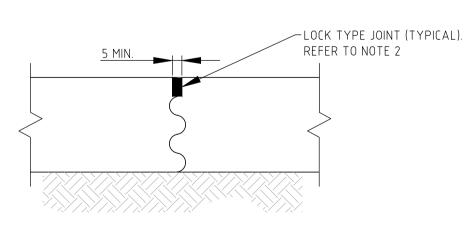




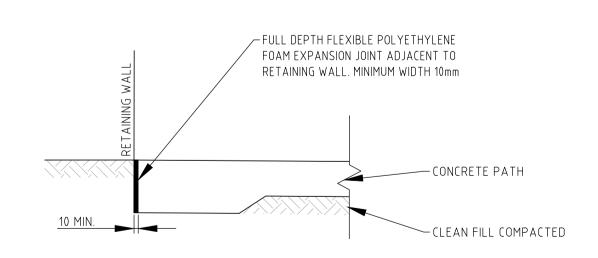
KERB EXPANSION JOINT DETAIL N.T.S.



**CONTRACTION JOINT** 



CONTRACTION JOINT DETAIL
SCALE 1:4



EXPANSION JOINT DETAIL — RETAINING WALL/PATH

## NOTES:

- 1. ALL FOOTPATHS TO BE A MINIMUM 1.5m WIDE AND ALL SHARED PATHS TO BE A MINIMUM 2.5m WIDE UNLESS ADVISED OTHERWISE BY THE CITY.
- 2. CONTRACTION JOINTS TO BE LOCK JOINT TYPE OR AS OTHERWISE APPROVED BY THE CITY.
- 3. EXPANSION JOINTS TO BE PLACED AT 10m INTERVALS, TANGENT POINTS, CHANGE OF DIRECTION, END OF DAY WORKS AND AROUND ALL SERVICES AND WHERE THE PATH JOINS KERB RAMPS AND VEHICLE CROSSINGS.
- 4. CONCRETE TO ACHIEVE A MINIMUM 25MPa COMPRESSIVE STRENGTH AT 28 DAYS. A MINIMUM NOMINAL SIZE AGGREGATE OF 14mm, A MAXIMUM OF 20mm AND A SLUMP OF 75mm.
- 5. FOOTPATH THICKNESS TO BE 100mm MINIMUM.
- 6. KERB ALIGNED PATH JOINTS TO MATCH KERB JOINTS.
- 7. REFER TO STANDARD DRAWING NUMBER STD-R07 FOR TYPICAL FOOTPATH DETAILS AND DRAWING NUMBER STD-R04 FOR TYPICAL PEDESTRIAN RAMP DETAILS.
- 8. EXPANSION JOINTS WITHIN FLUSH KERBING TO BE PROVIDED AT 50m INTERVALS. EXPANSION JOINTS ARE TO BE CUT NOT LESS THAN 24 HOURS NOR MORE THAN 72 HOURS AFTER PLACING OF CONCRETE.

G	10/23	KERB EXPANSION JOINTS CUT NOT MORE THAN 24 HOURS AFTER PLACEMENT	J.M	ASSOCIATE CONSULTANT:
F	06/22	JOINTING INTERVAL DISTANCES REDUCED	J.M	
Е	06/19	REVIEW COMPLETED & DRAFTING AMENDMENTS MADE	J.M	
D	05/17	KERB EXPANSION JOINT DETAILS & SECTION ADDED	J.M	
С	07/16	EXPANSION JOINT TYPES & SPACING INTERVALS AMENDED	J.M	
В	09/12	CITY OF KWINANA LOGO ADDED	J.M	
Α	04/09	ADOPTED BY TOWN OF KWINANA	V.K	
REV	DATE	DESCRIPTION	DRAWN	



	STAND	AR[	DETA	AILS		
EXPANSION	JOINT	&	LOCK	JOINT	DETAILS	

	EXI AITSIOIT COITTI C	LOOK	OUIT DETAILS
HONE:	(08) 9439 0200	ADDRESS:	Cnr Gilmore Avenue and
<u> </u>	(08) 9439 0222		Sulphur Road, Kwinana WA 6167
MAIL:	admin@kwinana.wa.gov.au		KWIIIalia W A Olo /

http://www.kwinana.wa.gov.au

AS SHO	
DESIGN S.S	CHECK R.N
DRAWN J.M	05/17
AUTHORISED (MANAGER	ENGINEERING SERVI

DRAWING TITLE		
	STANDARD	DETAILS
	EXPANSION	JOINT &
	LOCK JOINT	DETAILS

DRAWN J.M	DATE 05/17	LOCK JOINT DETAILS	
AUTHORISED (MANAGER	ENGINEERING SERVICES)	FILE NO. ENGO3	
		DRAWING NUMBER	REVISION
R.NAJAFZADEH		STD-R05	G